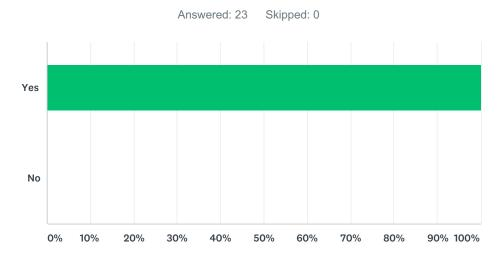
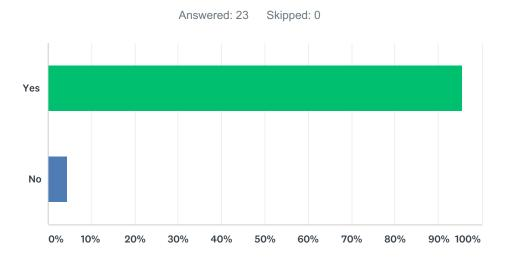
Q1 Are you currently a member of AACE?



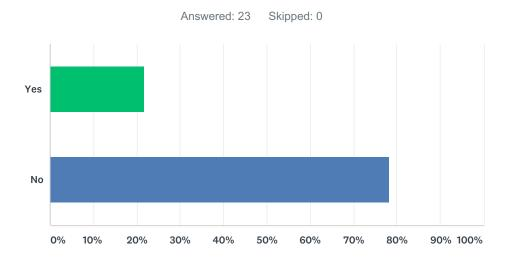
ANSWER CHOICES	RESPONSES	
Yes	100.00%	23
No	0.00%	0
TOTAL		23

Q2 If you answered yes to the previous question, are you currently a member of the Kansas City Section?



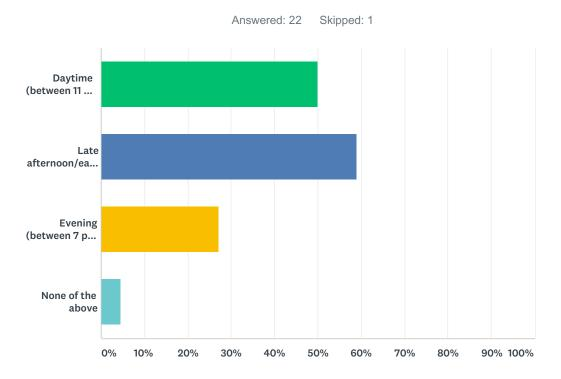
ANSWER CHOICES	RESPONSES	
Yes	95.65%	22
No	4.35%	1
TOTAL		23

Q3 Are you an AACE member solely because of a work requirement and you do not intend to participate in person at Kansas City Section meetings/events?



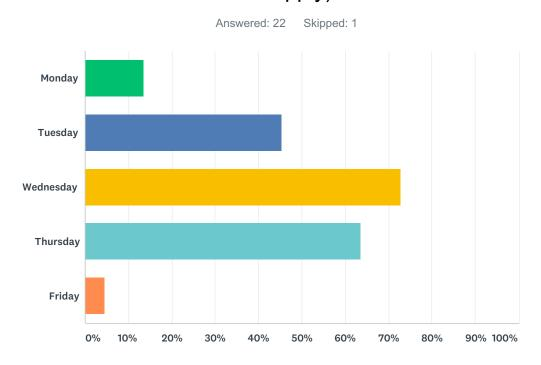
ANSWER CHOICES	RESPONSES	
Yes	21.74%	5
No	78.26%	18
TOTAL		23

Q4 What time of the day do you prefer for meetings/events? (check all that apply)



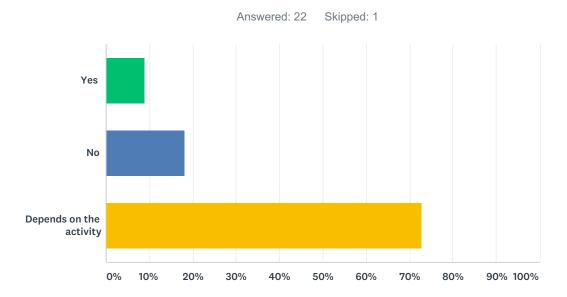
ANSWER CHOICES	RESPONSES	
Daytime (between 11 am and 1 pm)	50.00%	11
Late afternoon/early evening (between 4 pm and 7 pm)	59.09%	13
Evening (between 7 pm and 9 pm)	27.27%	6
None of the above	4.55%	1
Total Respondents: 22		

Q5 Which days of the work week do you prefer for meetings? (check all that apply)



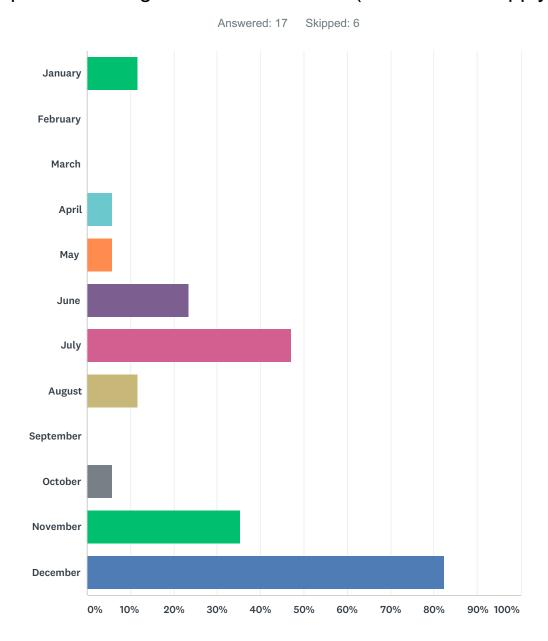
ANSWER CHOICES	RESPONSES	
Monday	13.64%	3
Tuesday	45.45%	10
Wednesday	72.73%	16
Thursday	63.64%	14
Friday	4.55%	1
Total Respondents: 22		

Q6 Would you attend an AACE meeting or event held on a Saturday?



ANSWER CHOICES	RESPONSES	
Yes	9.09%	2
No	18.18%	4
Depends on the activity	72.73%	16
TOTAL		22

Q7 In the past the Section has taken breaks from meetings/events during busy months such as December- are there any months that you would prefer meetings not be scheduled? (check all that apply)



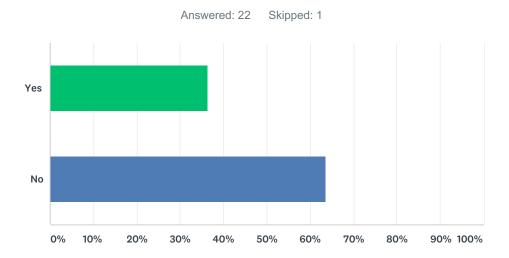
ANSWER CHOICES	RESPONSES	
January	11.76%	2
February	0.00%	0
March	0.00%	0
April	5.88%	1
May	5.88%	1
June	23.53%	4

	AACE KC	Section	Membership	Survey	2018
--	---------	---------	------------	--------	------

SurveyMonkey

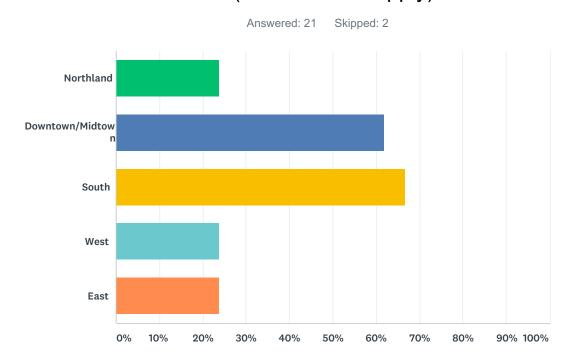
July	47.06%	8
August	11.76%	2
September	0.00%	0
October	5.88%	1
November	35.29%	6
December	82.35%	14
Total Respondents: 17		

Q8 Does the location of meetings within the metro area keep you from attending?



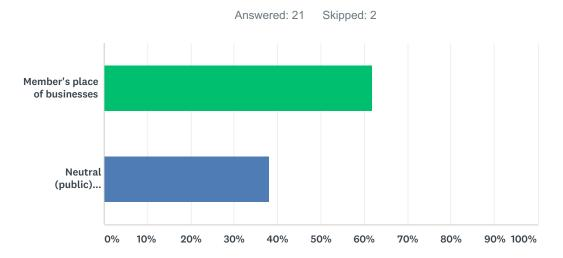
ANSWER CHOICES	RESPONSES	
Yes	36.36%	8
No	63.64%	14
TOTAL		22

Q9 If you had a preference for location in the metro area, where would it be? (check all that apply)



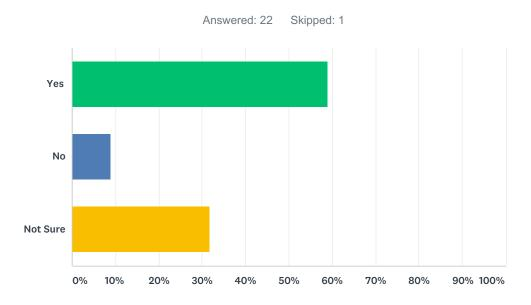
ANSWER CHOICES	RESPONSES	
Northland	23.81%	5
Downtown/Midtown	61.90%	13
South	66.67%	14
West	23.81%	5
East	23.81%	5
Total Respondents: 21		

Q10 Do you prefer meetings held at members' places of business or at neutral (public) locations?



ANSWER CHOICES	RESPONSES	
Member's place of businesses	61.90%	13
Neutral (public) locations	38.10%	8
TOTAL		21

Q11 Would your place of business support hosting of an AACE meeting or event?

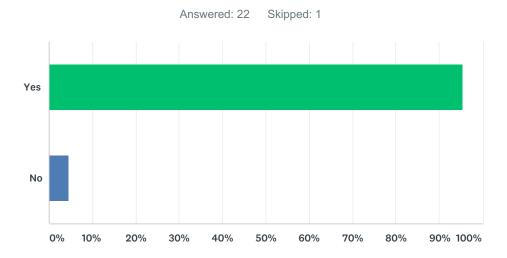


ANSWER CHOICES	RESPONSES	
Yes	59.09%	13
No	9.09%	2
Not Sure	31.82%	7
TOTAL		22

Q12 If you answered yes to the previous question, what is your place of business?

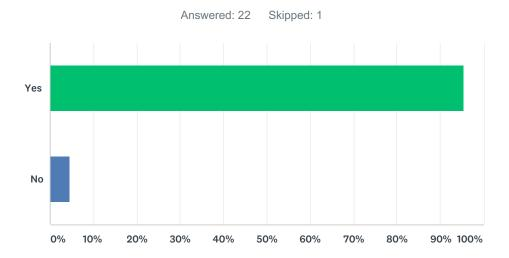
Answered: 14 Skipped: 9

Q13 Would you participate in meetings or activities remotely (webinars, teleconferences, etc.) if you couldn't or wouldn't attend in person?



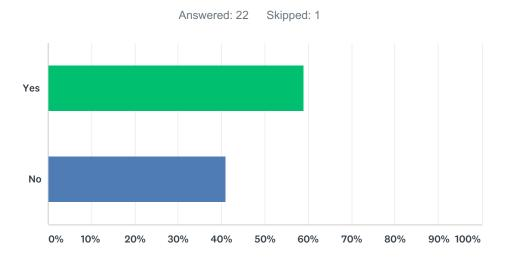
ANSWER CHOICES	RESPONSES	
Yes	95.45%	21
No	4.55%	1
TOTAL		22

Q14 Are you interested in meetings that center on information provided by AACE such as recommended practices, certification information, etc.?



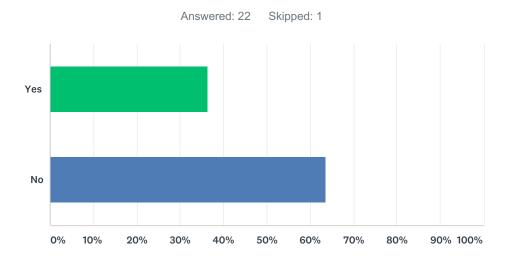
ANSWER CHOICES	RESPONSES	
Yes	95.45%	21
No	4.55%	1
TOTAL		22

Q15 Do you intend to seek AACE certification and want support from the Section in the form of classes, training, presentations, etc.?



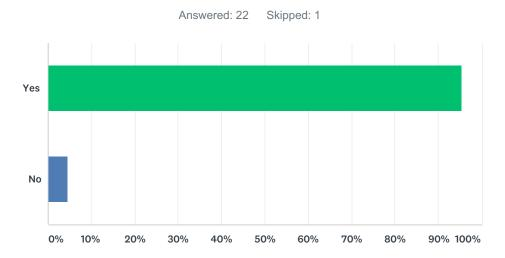
ANSWER CHOICES	RESPONSES	
Yes	59.09%	13
No	40.91%	9
TOTAL		22

Q16 Are you interested in participating in development of AACE technical products (e.g. recommended practices, papers, etc.) and want to have Section support?



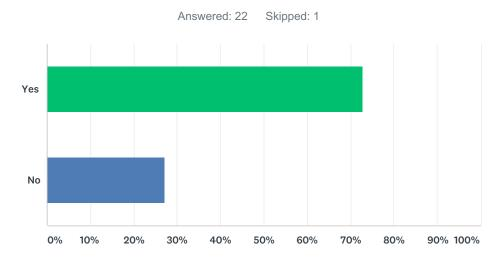
ANSWER CHOICES	RESPONSES	
Yes	36.36%	8
No	63.64%	14
TOTAL		22

Q17 Are you interested in speakers that are from outside the membership, such as external industry experts?



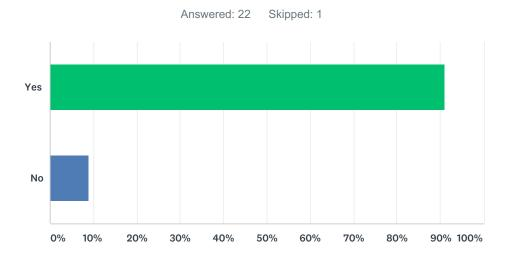
ANSWER CHOICES	RESPONSES	
Yes	95.45%	21
No	4.55%	1
TOTAL		22

Q18 Are you interested in meetings that involve tours of facilities, even if only tangentially related to AACE's mission?



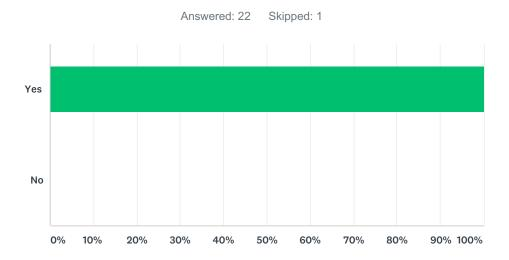
ANSWER CHOICES	RESPONSES	
Yes	72.73%	16
No	27.27%	6
TOTAL		22

Q19 Would you attend joint meetings or activities with other organizations (e.g. PMI, SAME, ASCE, etc.)?



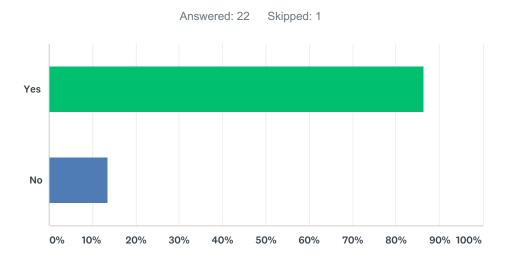
ANSWER CHOICES	RESPONSES	
Yes	90.91%	20
No	9.09%	2
TOTAL		22

Q20 Would you attend joint meetings with other AACE sections, through remote connections like webinars and teleconferences?



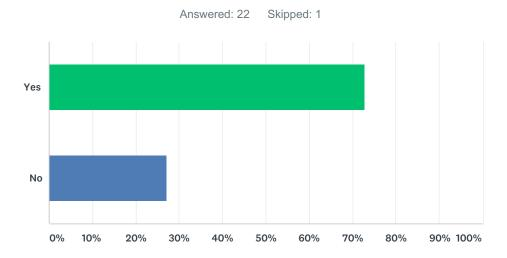
ANSWER CHOICES	RESPONSES	
Yes	100.00%	22
No	0.00%	0
TOTAL		22

Q21 Would you participate in activities that include student interaction at educational facilities like universities?



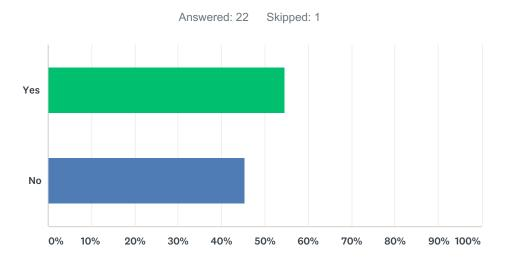
ANSWER CHOICES	RESPONSES	
Yes	86.36%	19
No	13.64%	3
TOTAL		22

Q22 Would you participate in community service-related functions that do not involve your time (e.g. monetary or food donations, etc.)?




ANSWER CHOICES	RESPONSES	
Yes	72.73%	16
No	27.27%	6
TOTAL		22

Q23 Would you participate in community service-related functions that do involve your time (e.g. charities like Harvesters warehouse, sorting, stream teams, etc.)?



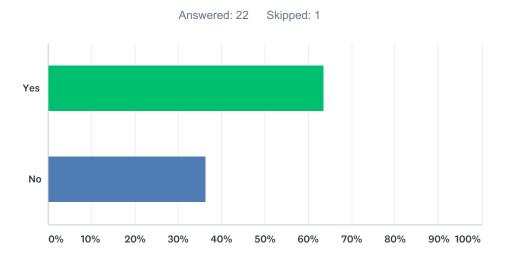
ANSWER CHOICES	RESPONSES	
Yes	54.55%	12
No	45.45%	10
TOTAL		22

Q24 Would you volunteer to help with planning or leading activities such as meetings, tours, etc. with support from the Section leadership?



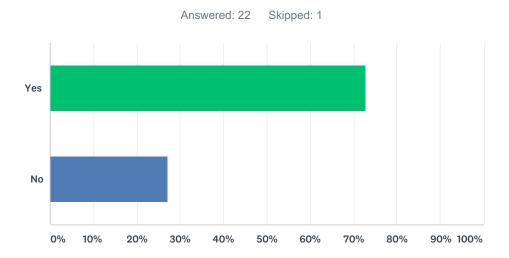
ANSWER CHOICES	RESPONSES	
Yes	59.09%	13
No	40.91%	9
TOTAL		22

Q25 Is networking with fellow professional members an important aspect of Section membership to you?



ANSWER CHOICES	RESPONSES	
Yes	63.64%	14
No	36.36%	8
TOTAL		22

Q26 If offered, would you attend separate social mixers as a way to meet and network with fellow Section members?

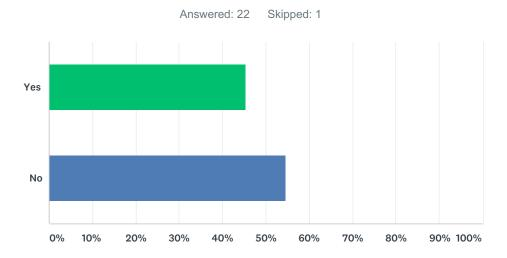


ANSWER CHOICES	RESPONSES	
Yes	72.73%	16
No	27.27%	6
TOTAL		22

Q27 Are there specific activities, topics or speakers you would be interested in and are not covered above?

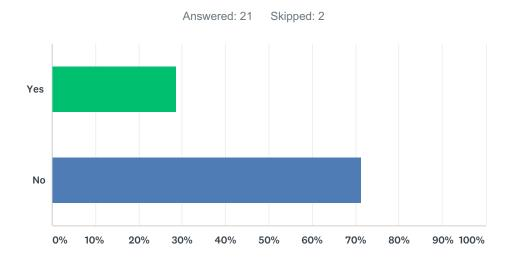
Answered: 10 Skipped: 13

Q28 Would you like to see the Section showcase activities on the International website, such as the Source online magazine?



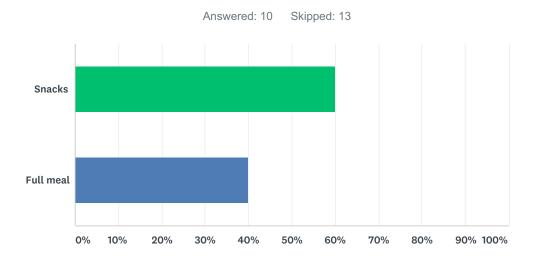
ANSWER CHOICES	RESPONSES	
Yes	45.45%	10
No	54.55%	12
TOTAL		22

Q29 Are snacks or meals important in your decision to attend meetings or activities?



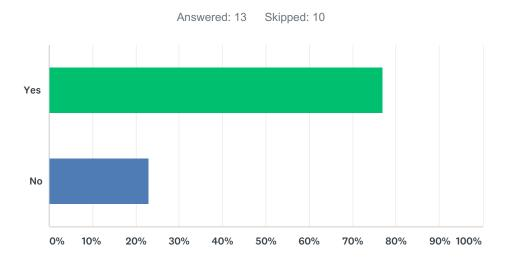
ANSWER CHOICES	RESPONSES	
Yes	28.57%	6
No	71.43%	15
TOTAL		21

Q30 If you answered "yes" to the previous question, do you prefer snacks or a full meal?



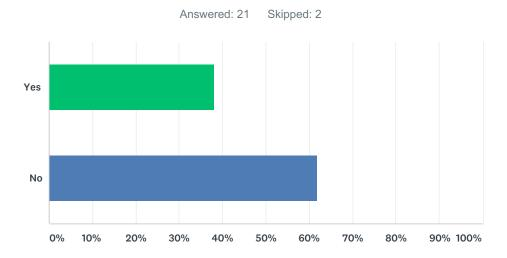
ANSWER CHOICES	RESPONSES	
Snacks	60.00%	6
Full meal	40.00%	4
TOTAL		10

Q31 If you answered "full meal" to the previous question, are you willing to contribute for the cost of the meal?



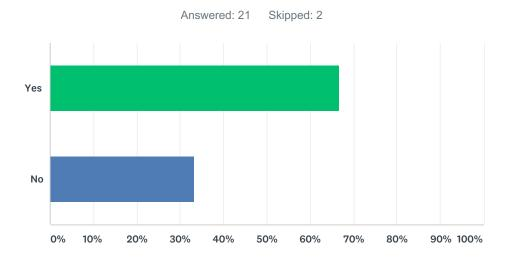
ANSWER CHOICES	RESPONSES	
Yes	76.92%	10
No	23.08%	3
TOTAL		13

Q32 Do participation fees for individual meetings (in addition to yearly membership fees) influence your decision to attend?



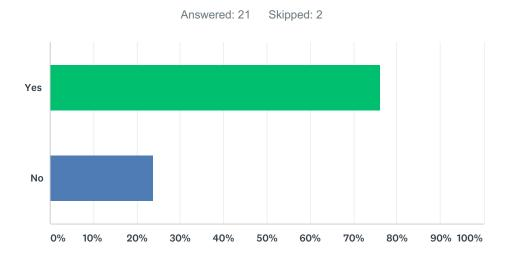
ANSWER CHOICES	RESPONSES	
Yes	38.10%	8
No	61.90%	13
TOTAL		21

Q33 Would you support the use of Section funds to award scholarships to students pursuing degrees in project management related professions?



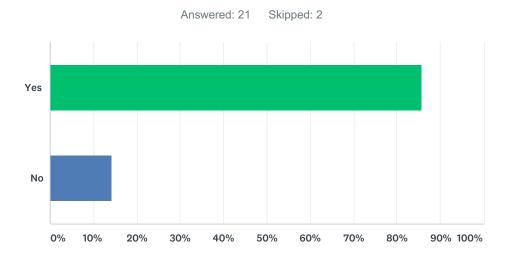
ANSWER CHOICES	RESPONSES	
Yes	66.67%	14
No	33.33%	7
TOTAL		21

Q34 Do you read the monthly update e-mails provided by the Section?



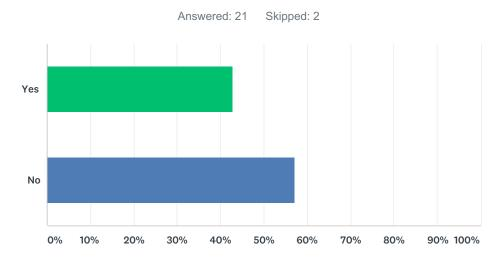
ANSWER CHOICES	RESPONSES	
Yes	76.19%	16
No	23.81%	5
TOTAL		21

Q35 Do you find reminder e-mails from the Section helpful?



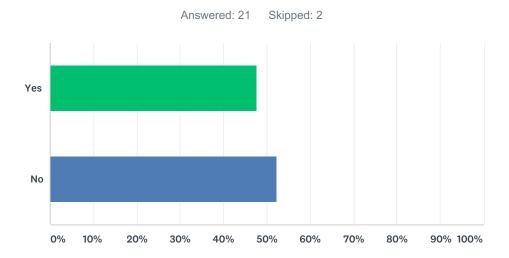
ANSWER CHOICES	RESPONSES	
Yes	85.71%	18
No	14.29%	3
TOTAL		21

Q36 Would you find the Section website more helpful than e-mails in providing you with Section information?



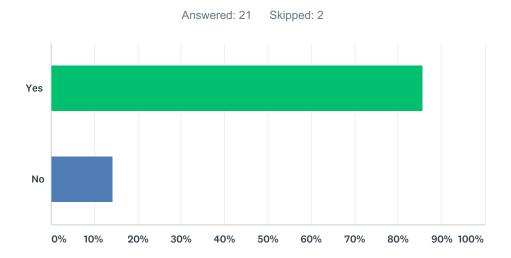
ANSWER CHOICES	RESPONSES	
Yes	42.86%	9
No	57.14%	12
TOTAL		21

Q37 Would you find alternate internet outreach for the Section helpful such as Facebook, LinkedIn, etc.?



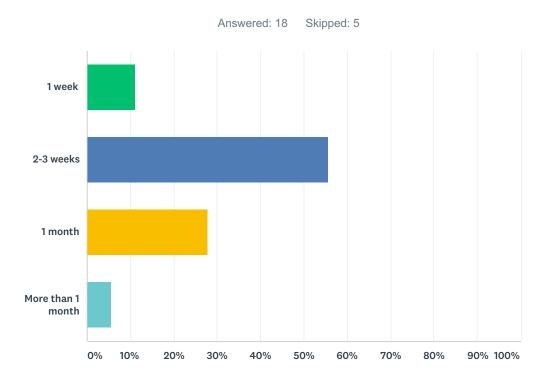
ANSWER CHOICES	RESPONSES	
Yes	47.62%	10
No	52.38%	11
TOTAL		21

Q38 Is timeliness of meeting/event notifications a factor in deciding whether to attend or not?



ANSWER CHOICES	RESPONSES	
Yes	85.71%	18
No	14.29%	3
TOTAL		21

Q39 If you answered "Yes" to the previous question, what is an ideal timeframe for meeting/event notifications to be sent out and/ or posted on the Section website?



ANSWER CHOICES	RESPONSES	
1 week	11.11%	2
2-3 weeks	55.56%	10
1 month	27.78%	5
More than 1 month	5.56%	1
TOTAL		18

Q40 Is there any additional input you would like to provide?

Answered: 8 Skipped: 15